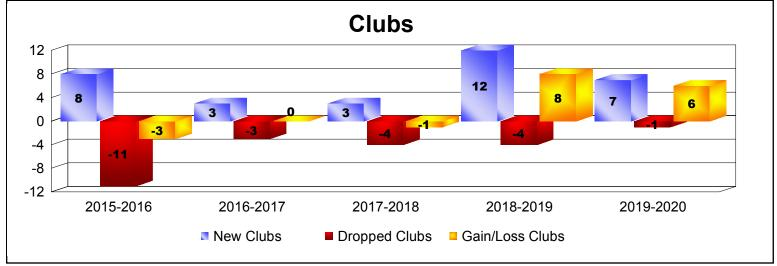
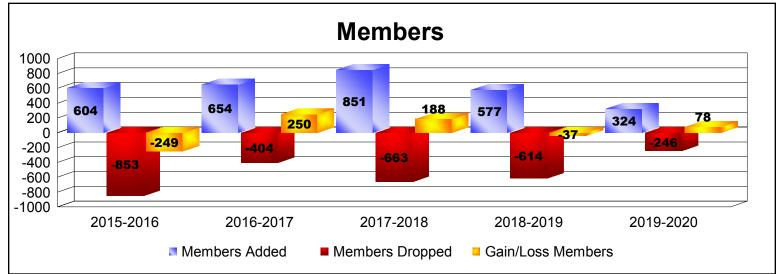
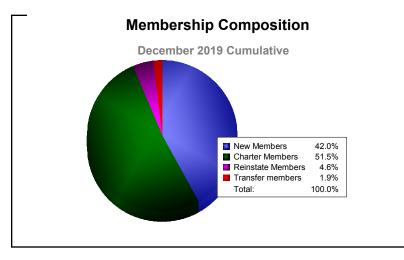
District 321 E

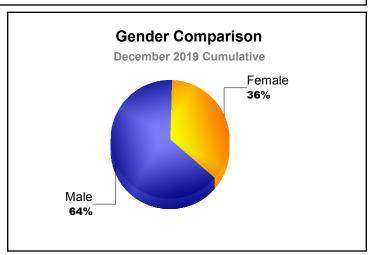
As of December 2019 Cumulative

Year	New Clubs	Dropped Clubs	Gain/ Loss Clubs	New Members	Charter Members	Reinstate Members	Transfer Members	Total Member Added	Total Members Dropped	Gain/ Loss Members
2015-2016	8	-11	-3	292	226	64	22	604	-853	-249
2016-2017	3	-3	0	502	108	26	18	654	-404	250
2017-2018	3	-4	-1	685	93	58	15	851	-663	188
2018-2019	12	-4	8	241	302	29	5	577	-614	-37
2019-2020	7	-1	6	136	167	15	6	324	-246	78
Average	7	-5	2	371	179	38	13	602	-556	46









MBR0065 Page 1 of 1 1/6/2020 4:33:10AM